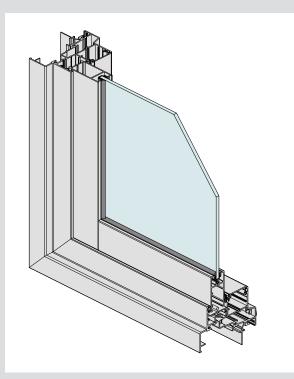
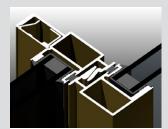
DESIGNER SERIES | SERIES 602 MAGNUMTM SLIDING WINDOW (DOUBLE SASH)






KEY FEATURES

- This 102mm wide, high performance frame offers the choice between square or mitred frame finishes for modern or classic styling.
- Very high water resistance 450Pa with standard frame. 660Pa with Cyclone frame.
- The extra strong meeting stiles allow large sliding windows to be fabricated in high wind load areas.
- Double sash design with the external sash fixed.
- Both fixed and opening sashes can be installed, replaced and/or reglazed from inside the building.
- Sashes run on heavy duty wheel carriages.
- Opening sashes can be fitted with surface or mortice locks.
- Co-extruded PVC sill seal keeps water out of the system and the proprietary drainage system reduces blowback through the external drainage holes.
- · Cyclone rated.



We have dedicated panels, rails and stiles to accept various glass thicknesses up to 16mm and 20mm IGU's



The key to making high performance sliding windows is to use large diameter, high performance wheels. We use sliding door wheels in the 602 and when the panels are double glazed or extra heavy, we use double bogey wheels.



This ICON™ mortice lock has a stainless steel face plate. Alternatively we also offer an MIRO™ mortice lock with a powder coated cast aluminium face plate.



Double sash design with external sash fixed. Both fixed and opening sashes can be installed, replaced and/or reglazed from inside the building.

GENERAL

Max Frame Height* 1496mm

Max Panel Width* 1356mm

Max Glass Thickness 20mm

Frame Depth

ENERGY

UW Range 4.9-6.5

SHGC Range 0.28-0.63

WEATHER

Maximum Water 450Pa - 65mm Standard frame

660Pa - 85mm Cyclone frame.

ACOUSTICS

 6mm Float
 Rw 30

 10mm Float
 Rw 33

 10.50mm VLam Hush
 Rw 37

 12.50mm VLam Hush
 Rw 37

 20.38mm IGU 6mm
 Rw 34

 Tgh Glass /8mmAir/6.38mm
 Rw 34

 Glass /8mmAir/6.38mm
 Rw 34

 Glass /8mmAir/6.38mm
 Rail Stiffeners











*Dimensions subject to individual site conditions. BAL-40 compliance may limit glass options. Maximum glass size for BAL-40 products is 2.92m². vantagealuminium.com.au/602